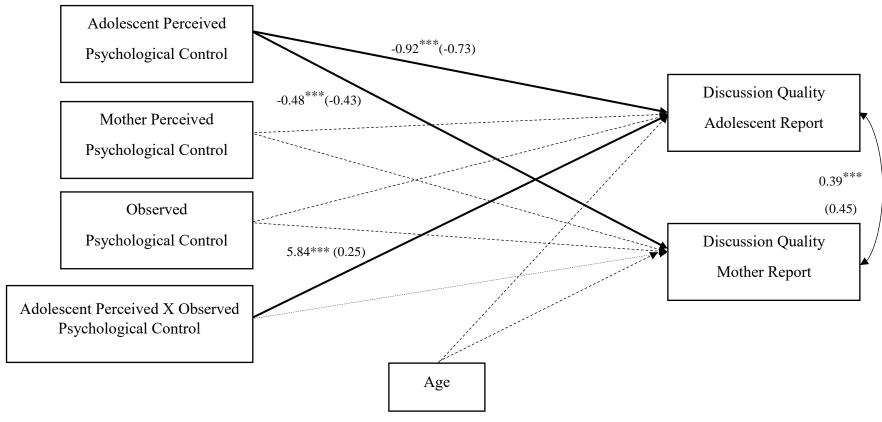
Supplemental Materials for Maternal Psychological Control and Mother-Adolescent Conflict Discussion Quality: Different Perceptions are Key

Supplemental Materials Figure 1

Path Analysis with Interaction between Adolescent Perceived and Observed Psychological Control Predicting Discussion Quality

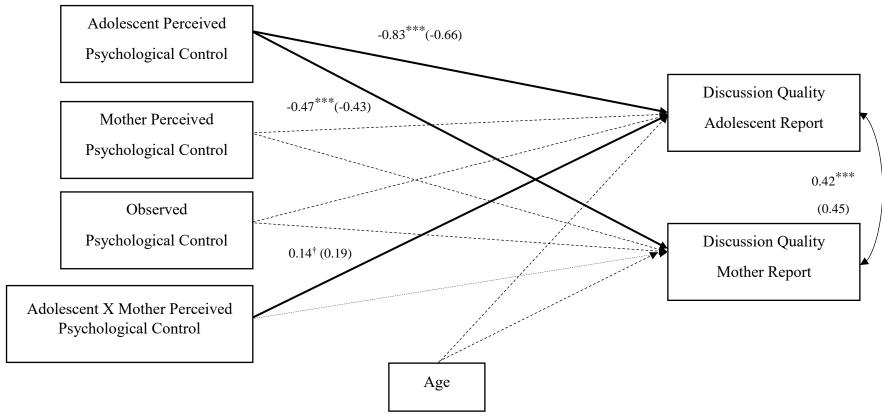


Note. Dashed lines represent non-significant paths. Covariances among exogenous variables are present but not shown. Numbers prior to parentheses represent unstandardized path coefficients; numbers within parentheses represent standardized path coefficients.

*
$$p < .05$$
, ** $p < .01$, *** $p < .001$.

Supplemental Materials Figure 2

Path Analysis with Interaction between Adolescent and Mother Perceived Psychological Control Predicting Discussion Quality

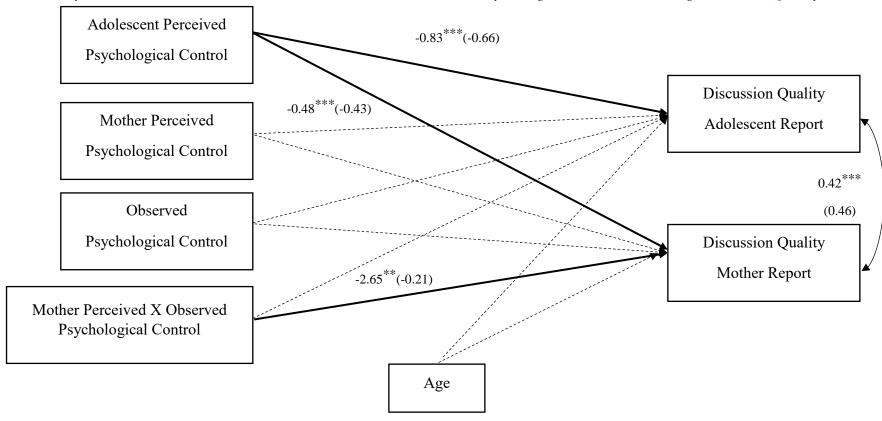


Note. Dashed lines represent non-significant paths. Covariances among exogenous variables are present but not shown. Numbers prior to parentheses represent unstandardized path coefficients; numbers within parentheses represent standardized path coefficients.

$$^{\dagger} p < .10, ^{*} p < .05, ^{**} p < .01, ^{***} p < .001.$$

Supplemental Materials Figure 3

Path Analysis with Interaction between Mother Perceived and Observed Psychological Control Predicting Discussion Quality



Note. Dashed lines represent non-significant paths. Covariances among exogenous variables are present but not shown. Numbers prior to parentheses represent unstandardized path coefficients; numbers within parentheses represent standardized path coefficients.

*
$$p < .05$$
, ** $p < .01$, *** $p < .001$.