

Figure S1. Grouping of electrodes into 12 regions by the anterior-posterior (4 levels) and laterality (3 levels) dimensions.

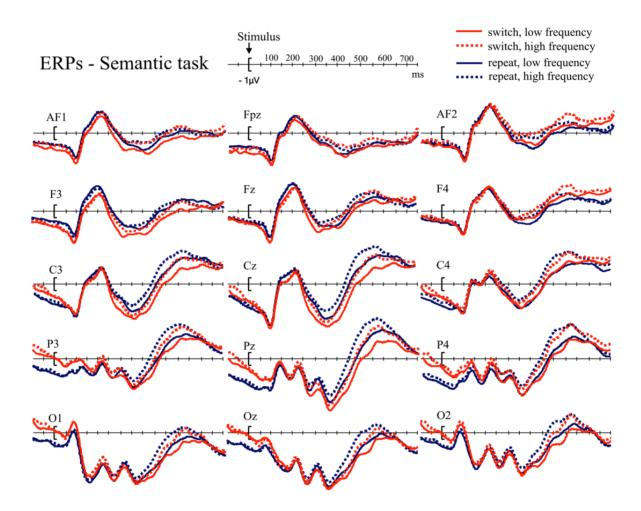


Figure S2. Experiment 1, semantic task: low and high frequency ERP waveforms for switch and repeat trials in selected electrodes.

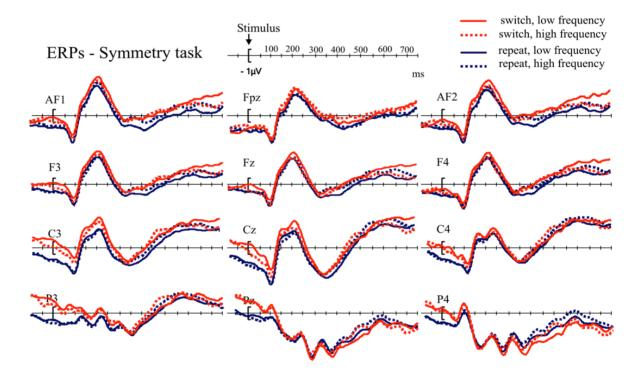


Figure S3. Experiment 1: symmetry task, low and high frequency ERP waveforms for switch and repeat trials in selected electrodes.

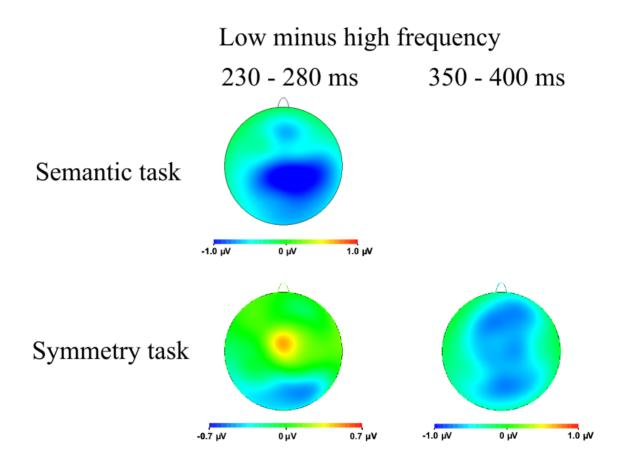


Figure S4. Experiment 1: scalp distribution of frequency effect by task (pooling over switch and repeat) at intervals around critical peaks in the GFP of the difference waves in Figure 5.

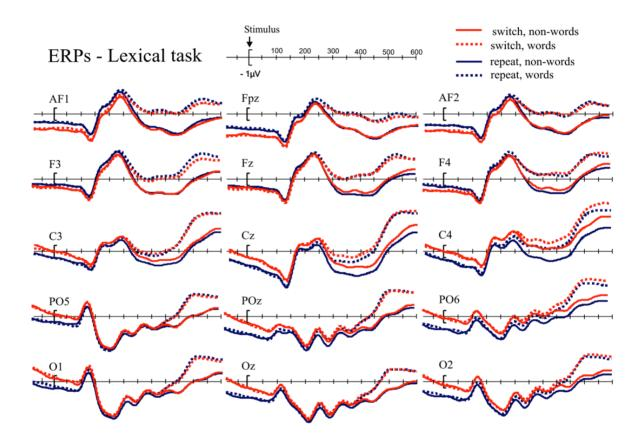


Figure S5. Experiment 2, lexical decision task: ERP waveforms for non-words and words, for switch and repeat trials, in selected electrodes.

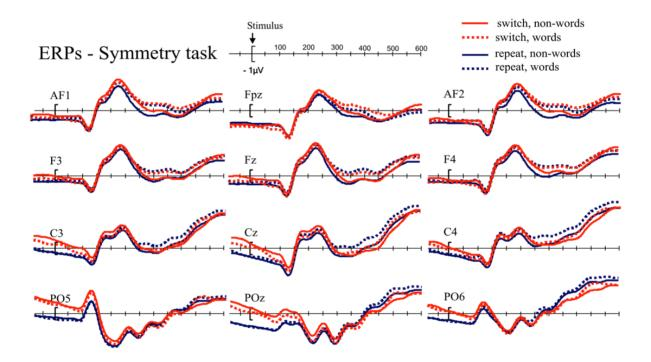


Figure S6. Experiment 2, symmetry task: ERP waveforms for non-words and words, for switch and repeat trials, in selected electrodes.